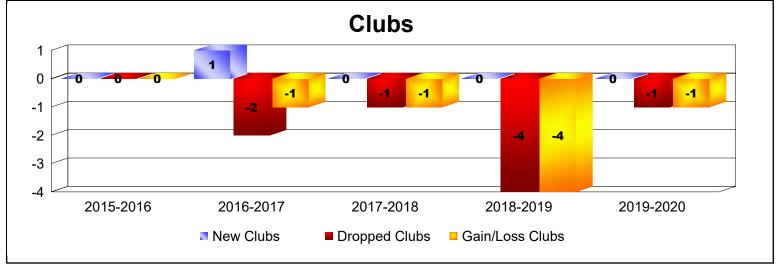
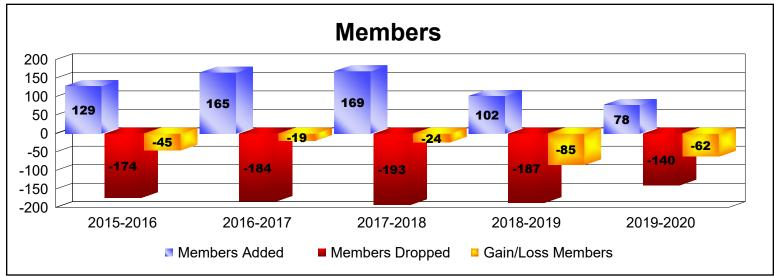
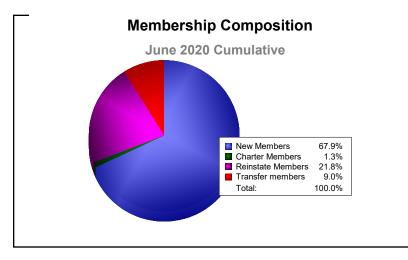
District 12 L

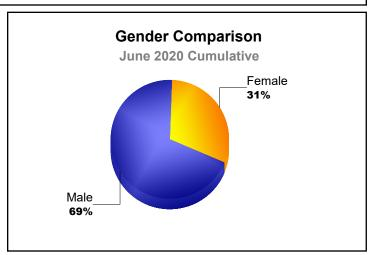
As of June 2020 Cumulative

Year	New Clubs	Dropped Clubs	Gain/ Loss Clubs	New Members	Charter Members	Reinstate Members	Transfer Members	Total Member Added	Total Members Dropped	Gain/ Loss Members
2015-2016	0	0	0	124	0	3	2	129	-174	-45
2016-2017	1	-2	-1	132	26	2	5	165	-184	-19
2017-2018	0	-1	-1	107	40	21	1	169	-193	-24
2018-2019	0	-4	-4	93	0	3	6	102	-187	-85
2019-2020	0	-1	-1	53	1	17	7	78	-140	-62
Average	0	-2	-1	102	13	9	4	129	-176	-47









MBR0065 Page 1 of 1 7/7/2020 3:49:03AM